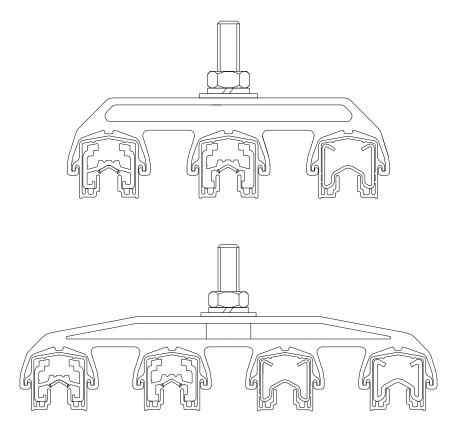


# KLIFTING INDUSTRY CO., LTD.

Aluminum (6101A) / Stainless Steel Conductor Bar System

(Heavy II Series: 630A 800A 1250A)

(Heavy III Series: 1600A 2000A 2500A)





Catalogue

www.klifting.com



# Catalogue

Applications	1
Advantages	1
Technical parameters	2
Products (630A1250A)	3
Conductor Bar	3
Expansion Section	3
Joints Assembly	
Power Feed Assembly	4
Hanger Clamp (one pole)	5
Fixation Clamp	6
End Accessories	
Strengthen Hanger Clamp (one pole)	6
Strengthen Hanger Clamp (three poles)	7
Strengthen Hanger Clamp (four poles)	7
Conductor Bar	8
Expansion Section	8
Joint Accessories	9
Power Feed Assembly	9
Current Collector (630A2500A)	10
Collector 250A	10
Current Collector 2×250A	11
Carbon Brush with Box 250A	11
Collector Support	11
Contact	14



#### Aluminum / Stainless Steel Conductor Bar



#### **Applications**

- 1. Supplying power to all kinds of cranes and hoists used in many industries: power plants, steel industry, oil & chemical industry, auto industry, port, plating mills, ship building industry, paper mills, textile mills, transportation system, sugar & wine plants, cement plants, warehouse and material handling system.
- 2. Supplying power to some special equipment used in automatic production line, amusement parks, airports, bridges, studios, sewage & water treatment plants. ductor

#### **Advantages**

- 1. Safe, reliable, waterproof and dirt-proof as per IP 23 requirement.
- 2. Save power and lessen waste, use international conductive material to reduce the loss of voltage as much as possible.
- 3. Longer service life relying on unique formula.
- 4. Curved conductor bar system available according to specific working condition.
- 5. Convenient installation and daily maintenance, especially fit for aloft work.
- 6. Can be used in seashore, acidic and alkaline atmospheres.
- 7. Ice-removing system for frozen area.
- 8. Conductor bar covers in PVC and PPO can adapt to different working conditions.




# **Technical parameters**

Product Type				Aluminu	ım / stainl	ess steel		
Amp.	(A)	630A	800A	1000A	1250A	1600A	2000A	2500A
Sectional ar	ea (mm²)	318	406	618	770	1124	1313	1570
	AC	550V	550V	550V	550V	550V	550V	550V
Max. voltage	DC	700V	700V	700V	700V	700V	700V	700V
Conductor	material				Aluminum	า		
Material	class	6101A	6101A	6101A	6101A	6101A	6101A	6101A
DC (20℃	uΩ/m)	104	77	51	40	28	24	20
<b>AC (20</b> ℃	uΩ/m)	137	117	102	96	78	76	73
Full load per tempera		<b>25</b> ℃	<b>25</b> ℃	<b>25</b> ℃	<b>25</b> ℃	<b>25</b> ℃	<b>25</b> ℃	<b>25</b> ℃
Covers fla	me test	Self extinguish						
Conductor b	ar length	6.0M	6.0M	6.0M	6.0M	6.0M	6.0M	6.0M
Standard distar hanger d		3.0M	3.0M	3.0M	3.0M	3.0M	3.0M	3.0M
Min. phase	spacing	50mm	50mm	50mm	50mm	<b>7</b> 0mm	70mm	70mm
Max. system le expansion	-	200M	200M	200M	200M	200M	200M	200M
	expansion section							



#### **Products (630A--1250A)**

#### **Conductor Bar**

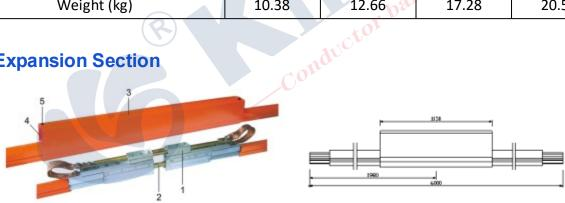


The conductor ① is in aluminum material, with vertical and horizontal direction stiffness, and large surface area, guaranteeing fully heat dissipation. It has stainless steel conductor ③ as the durable surface.

The sheath 2 can meet safety standard in IP23, and it's shape is waterproof and dust proof.

Conductor Bar - length 6.0m	630A	800A	1000A	1250A
With standard phase sheath	1063001	1080001	1100001	1125001
With standard ground sheath	1063002	1080002	1100002	1125002
With medium heat sheath	1063003	1080003	1100003	1125003
Weight (kg)	10.38	12.66	17.28	20.58

#### **Expansion Section**

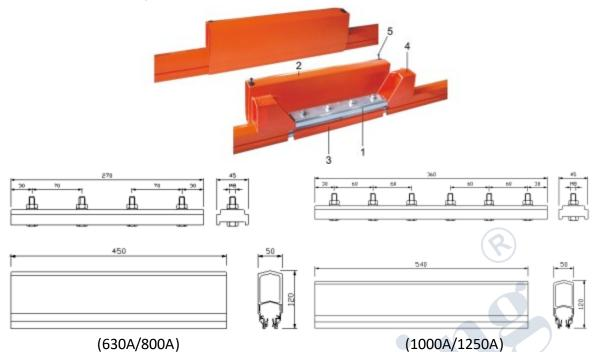


The expansion section is equipped with key sliding part(①). The overlap of copper strips(②) can be used as sliding wire's contact surface, so as to ensure the continuity of the conductive. Copper rod slides in the plastic conductive bearing, which plays a machinery guiding role. At both ends ③ of the connector sheath, there are end cover (4), and fixed plastic bolt (5). The maximum Gap is 200mm.

Expansion Section - length 6.0m	630A	800A	1000A	1250A
With standard phase sheath	3063004	3080004	3100004	3125004
With standard ground sheath	3063005	3080005	3100005	3125005
With medium heat sheath	3063006	3080006	3100006	3125006
Weight (kg)	17.85	20.13	24.75	28.05



Joints Assembly




The joint plate ① is in aluminum material, using 4 or 6 bolts according to the conductor bar's specification, so it can ensure each conductor bar's linearity and conductive continuity.

Each joints assembly include one connector cover<sup>2</sup>, two pieces of plastic holders<sup>3</sup>, two end caps (4), and two plastic bolts<sup>5</sup>.

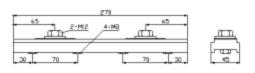
Joints Assembly	630/800A	1000/1250A
With standard phase sheath	181201	181204
With standard ground sheath	181202	181205
With medium heat sheath	181203	181206
Weight (kg)	0.75	1.05

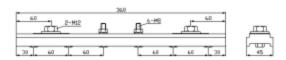
#### Power Feed Assembly

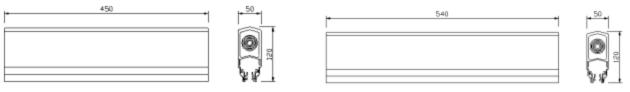




#### KA Aluminum(6101A)/Stainless Steel Conductor Bar System







(630A/800A)

(1000A/1250A)

The power input plate ① is in aluminum material, and can connect two cables in 150 mm<sup>2</sup>.

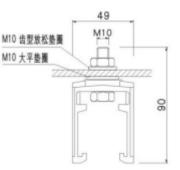
Each power feed assembly includes one connector cover(2), two pieces of plastic holders(3), two end caps (4) with cable cover (6), and two plastic bolts (5).

Cable guard ring eyelet 6 can be adjusted according to the cable's diameter.

Power Feed Assembly	630/800A	1000/1250A				
With standard phase sheath	181207	181210				
With standard ground sheath	181208	181211				
With medium heat sheath	181209	181212				
Weight (kg)	0.85 pai	1.27				
Hanger Clamp (one pole)						
	Con	49				

#### Hanger Clamp (one pole)



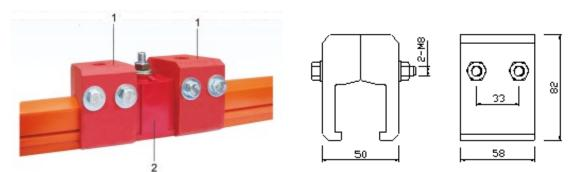


The Max. distance between hanger clamps is 3m.

Hanger Clamp (one pole)	Product No.	Weight (kg)
Standard	181001	0.11
With Insulator	181002	0.33
Stainless steel outdoor standard	181003	0.11
Stainless steel outdoor with insulator	181004	0.33




Fixation Clamp



The fixation clamps  $\bigcirc$  are usually used in pairs, installed on both sides of the hanger clamp  $\bigcirc$ , which is in the middle of the system or between the two expansion sections.

Fixation Clamp accessories				
Product No.:	181011	Weight (kg):	0.45	

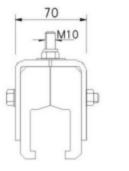


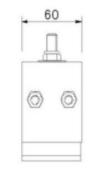
End accessories are installed in the both ends of the system to protect the system's ends.

End Accessories				
Product No.:	181215	Weight (kg):	0.13	

## > Strengthen Hanger Clamp (one pole)







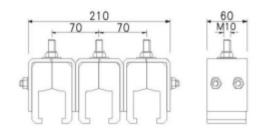
The Max. distance between hanger clamps is 3m.

Strengthen Hanger Clamp (one pole)				
Product No.:	181105	Weight (kg):	0.897	



# Strengthen Hanger Clamp (three poles)



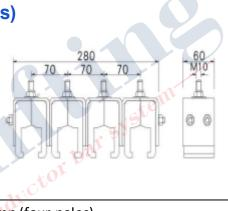


The Max. distance between hanger clamps is 3m.

Strengthen Hanger Clamp (three poles)				
Product No.:	181106	Weight (kg):	2.691	

## Strengthen Hanger Clamp (four poles)





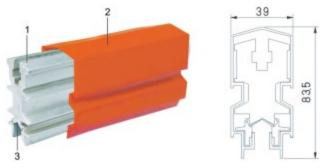
The Max. distance between hanger clamps is 3m.

Strengthen Hanger Clamp (four poles)				
Product No.:	181107	Weight (kg):	3.588	



#### **Products (1600A--2500A)**

#### Conductor Bar




The conductor (1) is in aluminum material, with vertical and horizontal direction stiffness, and large surface area, guaranteeing fully heat dissipation. It has stainless steel conductor ③ as the durable surface. The sheath 2 can meet safety standard in IP23, and it's shape is waterproof and dust proof.

Conductor Bar - length 6.0m	1600A	2000A	2500A
With standard phase sheath	1165001	1200001	1250001
With standard ground sheath	1165002	1200002	1250002
With medium heat sheath	1165003	1200003	1250003
Weight (kg)	22.31	25.37	29.57
Expansion Section	Conduc		

# Expansion Section



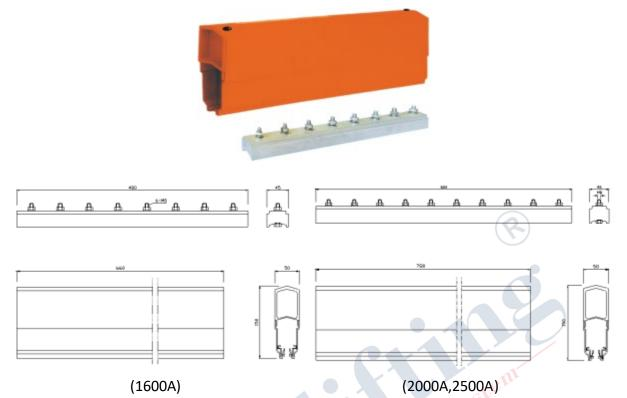


The expansion section is equipped with key sliding part. The overlap of copper strips can be used as sliding wire's contact surface, so as to ensure the continuity of the conductive. Copper rod slides in the plastic conductive bearing, which plays a machinery guiding role. At both ends of the connector sheath, there are end cover and fixed plastic bolt. The maximum Gap is 200mm.

Expansion Section - length 6.0m	1600A	2000A	2500A
With standard phase sheath	3160004	3200004	3250004
With standard ground sheath	3160005	3200005	3250005
With medium heat sheath	3160006	3200006	3250006
Weight (kg)	31.27	35.08	40.78



#### Joint Accessories



The joint plate is in aluminum material, using 8 or 10 bolts according to the conductor bar's specification, so it can ensure each conductor bar's linearity and conductive continuity.

Each joints assembly include one connector cover, two pieces of plastic holders, two end caps, and two plastic bolts.

Joint Accessories	1600A	2000/2500A
With standard phase sheath	3160104	3200204
With standard ground sheath	3160105	3200205
With medium heat sheath	3160106	3200206
Weight (kg)	2.722	3.889

#### Power Feed Assembly



www.klifting.com

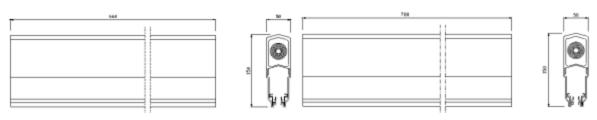


#### KA Aluminum(6101A)/Stainless Steel Conductor Bar System









(1600A)

(2000A,2500A)

The power input plate is in aluminum material, and can connect two cables in 150mm<sup>2</sup>.

Each power feed assembly includes one connector cover, two pieces of plastic holders, two end caps with cable cover, and two plastic bolts.

Cable guard ring eyelet can be adjusted according to the cable's diameter.

Power feed assembly	1600A	2000A				
With standard phase sheath	3160201	3160202				
With standard ground sheath	3160203	3160204				
With medium heat sheath	3160205	3160206				
Weight (kg)	2.722 tor	3.889				
Current Collector (630A2500A)						

# Current Collector (630A--2500A)

**Collector 250A**  $\succ$ 450 8 Installation Height

Current Collector 250A (Phase line)	Product No.	1802501	Weight (kg) : 3.50
Current Collector 250A (Ground line)	Product No.	1825002	Weight (kg) : 3.50



150

100

0 0

15

6

#### Current Collector 2×250A



(Phase line)	Product No.	1850001	Weight (kg) : 7.00	
Current Collector 2×250A (Ground line)	Product No.	1805002	Weight (kg) : 7.00	

#### > Carbon Brush with Box 250A

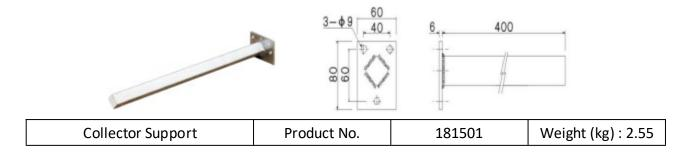


Carbon Brush with box 250A (Phase line)	Product No.	1801003	Weight (kg) : 0.362
Carbon Brush with Box 250A (Ground line)	Product No.	1801004	Weight (kg) : 0.362

\$6.5

15

Collector Support







#### Calculation

## Please offer these information if you need our products.

Company Name:		Contact	
Project:		Address:	
E-mail:			
Telephone:			
Date:		_	
1. Type of crane/machine to b	e electrified:		
2. Voltage:Volts	s ~/=:	Phases: c/s:	
3. Length of conductor system			
4. Number of conductors requ			
power lines:	_control lines: _	neutral (ground):	
5. Indoor:0	utdoor:		
6. Special site conditions (hum	idity, dust, chem	nical influence etc.):	
7. Temperature conditions:			°C max.
8. Type of conductors preferat	oly wanted:		
9. Number and position of fee			
10. Mounting position envisag	;ed:		tellu
(prints and sketches should be			
11. Number of cranes / machi	nes fed from the	one system:	
12. Ampere load of each crane	e / machine:	orp	
13. Other pertinent data:			
		ndu	
		CU	

For curved tracks, breaks in system etc. please submit prints and sketches.



Motor (please mark run simultaneously and at the		Crane 1					
		R	ated curre	ent	Starting current		
same time start the motor)	P/(KW)	А	COS∲ <sup>ℕ</sup>	%ED	А	COSφ <sup>A</sup>	Start Method
Main Hoisting							
Aux. Hoisting							
Main Traverse							
Aux. Traverse							
Main Travel							
Aux. Travel						2	
Slewing							
Luffing and any other Service							
The type of motor: K:Squirrel-cage motors; S:Slip-ring motors; F:Inverter motor							

		Crane 2						
Motor (please mark run		Rated current				Starting current		
simultaneously and at the same time start the motor)	P/(KW)	А	COS∲ <sup>ℕ</sup>	%ED	A	COS¢ <sup>A</sup>	Start Method	
Main Hoisting 🛛 🕢					rbe			
Aux.Hoisting				JC <sup>1</sup>				
Main Traverse			con					
Aux. Traverse								
Main Travel								
Aux. Travel								
Slewing								
Luffing and any other Service								
The type of motor: K	Squirrel-	cage n	notors; S	:Slip-ri	ng motors	; F:Inverter	motor	



# Contact

# **KLIFTING INDUSTRY CO., LTD.**

- Address: Workshop No.169 Longxiang Road, Industrial Park, East QiYi Road, LianChi District, Baoding City, Hebei Province, China
- Phone: 0086-312-679-3605
- Email: <u>Sales@klifting.com</u>
- Website: www.klifting.com

For further information of KA Aluminum (6101A) / Stainless Steel Conductor Bar System, please contact us in the above ways.

We commit ourselves to constant improvement of our design and processing of the products.

We keep the right of perfecting the instruction book and the product design to achieve the goal.

It's important to select the suit Safe Conductor Bar for each application. Otherwise it will cause serious consequences , such as property damage or personal injury.