


KLIFTING INDUSTRY CO., LTD.

KK Enclosed Conductor Bar System





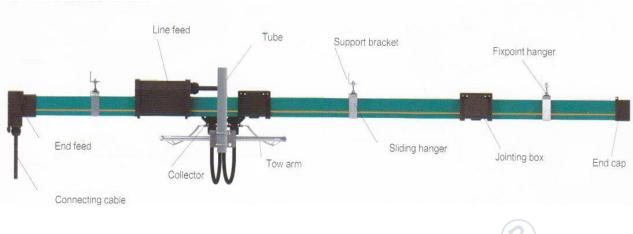
Catalogue



Catalogue

General	1
Components	1
Technical data	2
Type - Technical data - Order numbers	2
Products	3
Conductor Bar	3
Current Collector	3
Carbon brush	4
Joint Cap	4
Joint Protection Box	5
Anchor Hanger	5
Sliding Hanger	6
Fixpoint Hanger	
With Bolted Joints	6
End Cap	7
End Feed	7
Line Feeding (with 0.5m Conductor Rail)	7
Feeding Joints	8
LED	8
Fork	8
Tow Arm	8
Sealing Strip	9
Flexible Tow Arm	9
Transfer Guides	9
Expansion Section	10
Compensation Section with Transfer Guides	11
Conductor Dead Section	11
Anti-Condensation Section	11
Installation Diagram	12
Calculation	13
Contact	15





General

- 1. Power rail enclosed conductor rail is a power rail, protected from contact (IP23), for indoor and outdoor plants. They are conductor lines in a rigid green PVC housing with different copper cross sections for rated currents of 35-240A.
- 2.The current collectors, running in ball bearings, are guided by the housing. The main is transferred by spring-stored carbon brushes.
- 3.Type KK73: not include Sealing strip, with factory-mounted flat copper band and bolted-operated plug connectors.
- 4.Type KK73: Curves for R≥800mm, with factory-mounted flat copper band and screw connectors.
- -Conductor 5. Approved and listed by: CCC, ISO9001 and CE.

Components

1. Housing:

Color green plastic housing for 3-4 conductors. Standard section 4 m. Other sections are available. The ground conductor is identified by international color code. Phase reversing prevented by design of the collector and housing.

- 2. Connection: Through plastic joint caps.
- 3. Feed Sets: Line feeds or end feeds.
- 4. End caps: The open ends of the power rail are closed by end caps for KK73.
- 5. Hangers: Standard brackets for power rail attachment to crane girders are available. Power rail with sliding and Fix point hangers. Standard distance between suspension points for indoor and outdoor installations:1200mm.

6. Expansion during temperature fluctuation:

The Expansion sections are required to compensate the different expansions between copper conductors and steel -or concrete structures, in varying temperatures without interrupting electrical power.

7. Anti-condensation sections:

These sections are used for transfer of the Power rail to outdoor areas to avoid condensation. The Power rail is not separated electrically.

8. Power feed sections and switches:



Power rail for working areas and transfer can fit much applications.

9. Sectioning:

Available as air gap version (5mm).where the collector carbon bridges the gap, For example: for mains. Also available as insulating piece version (35mm). In this case the insulating piece is longer than the carbon and each. Power rail section can be separated electrically, For example: for control.

10. Current collectors:

The current collectors are made of re-inforced polyester fiberglass, for high strength and light weight. Spring loaded carbon bushes maintain uniform contact. Connecting cables and hinged or flexible towing arms included. Double collectors or transfer applications and higher amperage.

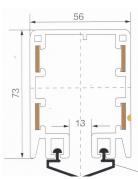
Technical data

Electrical properties:		Mechanical propert	ties:
Max.current	240A	Flexible strength	75N/mm ² ±10%
Max.voltage	690V	Tensile strength	40N/mm ² ±10%
Dielectric strength	30-40KV/mm	Temperature range	
Spec.resistance	5×10 ¹⁵ Ohm×cm	Standard Housing	-20℃ up to +70℃
Surface resistivity	10 ¹³ Ohm×cm	High	-10℃ up to +115℃
Leakage resistance	СТІ600-2.7	Low	-40℃ up to +80℃
Combustibility		. 53	Þ
flame retardant	B1-Flameless, Automatically	turn off pat	
self extinguishing	Class B1-no flaming particle	s,self-extinguishing	
Resistance to chemicals	: (+45℃)	duc	
Gasoline	Sulphuric acid 50%		
Mineral	Caustic soda 25% & 50%		
Grease	Hydro-chloric acid ,concent	rated	

Type - Technical data - Order numbers

Conductor code


KK73-4-n/m KK73=power rail enclosed conductor 4=poles n=conductor cross section (mm2) m=continuous ampere capacity Width for copper: 1=14.5mm 2=17.6mm 3=21.0mm Length: 4m/pc is standard length, other length is available ,but not be exceeding 6m. Curves Min.R=0.8m Support spacing 1.2m for straight system.





Products

> Conductor Bar



		Conductor	Max.	Leakage	Max.	Resistance	Weight	CatNo.
Туре	Poles	cross	current	distance	Voltage	(Ω/km)	(kg)	
		section	(A)	(mm)	(∨)			
		(mm²)						
KK73A-4-8/35	4	8	35	35	690	1.944	2.09	734080351
KK73A-4-10/50	4	10	50	35	690	1.656	2.16	734010501
KK73A-4-12/65	4	12	65	35	690 🤇	1.321	2.23	734012651
KK73A-4-15/80	4	15	80	35	690	1.137	2.30	734015801
KK73A-4-20/100	4	20	100	33	690	1.011	2.43	734020100
KK73A-4-25/120	4	25	120	33	690	0.713	2.56	734025120
KK73A-4-35/140	4	35	140	33	690	0.522	2.95	734035140
KK73A-4-50/170	4	50	170	33	690	0.337	3.25	734050170
KK73A-4-70/210	4	70	210	33	690	0.265	3.85	734070210
KK73A-4-80/240	4	80	240	30	690	0.223	4.16	734080240
KK73B-4-12/65	4	12	65	35	690	1.321	2.23	733112650
KK73B-4-15/80	4	15	80	35	690	1.137	2.30	733115800
KK73B-4-20/100	4	20	100	33	690	1.011	2.43	733120100
KK73B-4-25/120	4	25	120	33	690	0.713	2.56	733125120
КК73В-4-35/140	4	35	140	33	690	0.522	2.95	733125140
КК73В-4-50/170	4	50	170	33	690	0.337	3.25	733150170
КК73В-4-70/210	4	70	210	33	690	0.265	3.85	733170210
KK73B-4-80/240	4	80	240	30	690	0.223	4.16	733180240

Current Collector



Collector 25A is used for 35A-50A. **Collector 40A** is used for 65A-120A. Can be used with tow arm KK73BC/53 and KK73BC/55.

Connecting cable

25A, 2.5mm²/core × 4. 40A, 4.0mm²/core × 3+2.5mm²/core × 1 Standard cable length: 0.8m. Longer cables are available on request.

Туре	Weight (kg)	Poles	Power rating	CatNo
KK73-JD-4/25	0.65	4	25A	73042520
KK73-JD-4/40	0.75	4	40A	73044020

www.klifting.com



Power rating

60A

Cat.-No

73046020





Collector 80A is used for 140A-240A.

Collector 60A is used for 120A-170A.

Only use with tow arm KK73BC/53

Type

KK73-JD-4/60

Cable: 80A,(6.0 mm²×2/core)X3 $(3.0 \text{mm}^2 \text{x} 2/\text{core}) \times 1$

Can be used with tow arm KK73BC/53 and KK73BC/55.

Standard cable length: 0.8m. Longer cables available on request.

Poles

4

Cable: 60A, 4.0mm²/core×6+2.5mm²/core ×2

Weight (kg)

1.35

Standard length: 1m. Longer cables available on request.

Туре	Weight (kg)	Poles	Power rating	CatNo
KK73-JD-4/80	1.30	4	80A	73048020

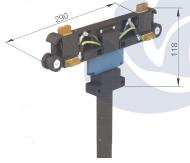


Collector is used for curves(R>800)

Both tow arm KK73BC/53&KK73BC/55 could use.

Standard length: 0.8m. Longer cables available on request.

Туре	Weight (kg)	Poles	Power rating	CatNo
KK73-JDR-4/25	0.50	402	25A	73042521
KK73-JDR-4/40	0.60	9 4	40A	73044021

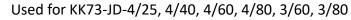


Only use with tow arm KK73BC/53

Cable: 60A,(4.0mm²×2/core)×3 80A,(6.0mm²×2/core)×3 Standard length: 1m. Longer cables available on request.

Туре	Weight (kg)	Poles	Power rating	CatNo
KK73-JD-3/60	0.90	3	60A	73036020
KK73-JD-3/80	1.05	3	80A	73038020

Carbon brush



Туре	Weight (kg)	CatNo
KK73-TS-1	0.04	73036120

Used for KK73-JDR-4/25, 4/40


_		
Туре	Weight (kg)	CatNo
KK73-TS-2	0.04	73036220





Joint Cap





Be used with bent joints. Self locking, and installed is very easy.

Туре	Weight (kg)	Material	CatNo.
KK73-LJ-5	0.10	Plastic	7380021

Joint Protection Box






Be used with bolted joints. Self locking, and installed is very easy.

Туре	Weight (kg)	Material	CatNo.
KK73-LJ-6	0.16	Plastic	7380022

> Anchor Hanger






Be used for conductor rail system without any joints. It can also be used as jointing box. The connection part should be sealed with rubberized fabric.

Туре	Weight (kg)	Material	CatNo.
KK73-LJ-8	0.28	Steel	7380122



Sliding Hanger





Sliding hanger at power rail section, used with bent joints.

Туре	Weight (kg)	Material	CatNo.
KK73-DJ-01	0.17	Steel	7380031

Fixpoint Hanger




Fixpoint hanger at power rail section.

Туре	Weight (kg)	Material	CatNo.
KK73-DJ-02	0.21	Steel	7380032

> With Bolted Joints






Caution! Tighten the setscrews with max.2Nm to avoid deforming the clip of the bolted joint.

Туре	Weight (kg)	Material	CatNo.
KK73-JT-80A	0.042		7380041
KK73-JT-120A	0.049		7380042
KK73-JT-140A	0.053	steel cover &	7380043
KK73-JT-170A	0.058	copper pate	7380044
KK73-JT-210A	0.065		7380045
KK73-JT-240A	0.085		7380046



End Cap




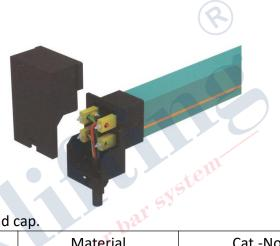


Installed at the ends of whole system.

Туре	Weight (kg)	Material	CatNo.
KK73-DM	0.065	Plastic	7380053

End Feed






Be used for 35A-240A, to replace one of the end cap.


Туре	Weight (kg)	Material	CatNo.
KK73-DG-1	0.25	Plastic	7380052

End fee joints

_					NEW.
	Туре	Weight (kg)	Material	CatNo.	M6
	KK73-EJ-1	0.06	Brass	7380152	())

> Line Feeding (with 0.5m Conductor Rail)





The line feeding is provided with 0.5m conductor rail. Other lengths are available, but should not exceed 4 meters. 56ZG/500-4/50A, means 4 poles and 50 Amp conductor rail.

Туре	CatNo.
KK73-ZG/500-4/M	7380054

M6



Feeding Joints



Туре	Weight (kg)	CatNo.
KK73-GJT-80A	0.051	7380061
KK73-GJT-120A	0.058	7380062
KK73-GJT-140A	0.065	7380063
KK73-GJT-170A	0.076	7380064
KK73-GJT-210A	0.086	7380065
KK73-GJT-240A	0.095	7380066

> LED



Suitable for all conductor rails		(\mathbf{R})
Туре	Weight (kg)	CatNo.
KK73-LED	0.28	7380071

> Fork



Used with tube or square hollow profile.

Туре	Weight (kg)	Material	CatNo.
KK73-BC/53	0.53	Steel	7380072

> Tow Arm

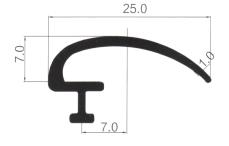


Used with square tube or angle steel or channel beam.

Туре	Weight (kg)	Material	CatNo.
KK73-BC/55	0.55	Steel	7380073



Sealing Strip



Used for dusty or fireproof ambient, usually 50meters in one package.

Туре	Weight (kg)	Material	CatNo.
KK73-FCT	0.07	Plastic	7380074

Flexible Tow Arm



Туре	Weight (kg)	Material	CatNo.
KK73-FTW	1.35	Steel, Copper, Stainless steel	7380076

> Transfer Guides

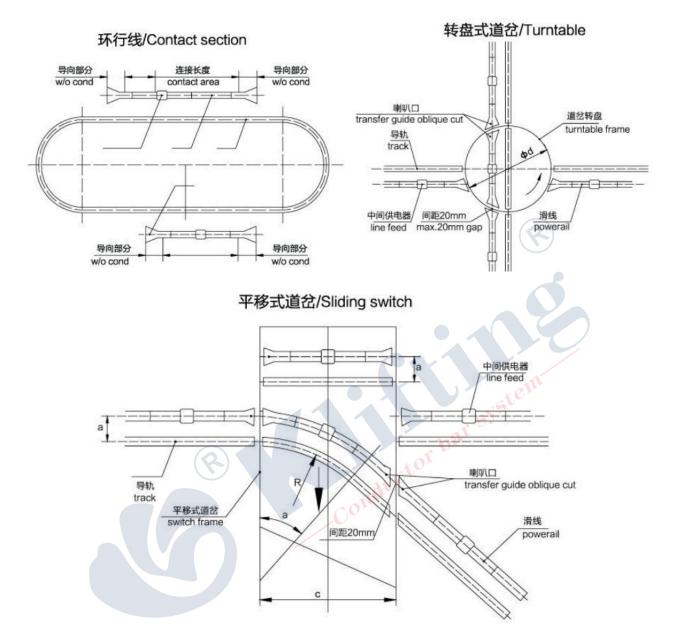


The Power rail is electrically separated into 2 parts by the telescope section. Provide each of these sections with a separate feeding. In order not to interrupt the electrical contact when passing the telescope section, two current collectors of an adequate capacity must be provided with a center distance of at least 500mm, If in case of higher power consumption double collectors must be consider two sets accordingly.

Туре	Weight (kg)	Material	CatNo.	
KK73-TG	0.22	Plastic	7380075	



Application of transfer guides



Expansion Section

Expansion sections are used to supplement the expansion difference between the insulating shell and the copper conductor rail due to temperature changes, without interrupting the power delivery. Expansion joints are used when the length of the conductor rail exceeds 20 m between power feeds, bends, guide end caps and other fixed joints.

Туре	CatNo.			
KK73-PZJ	7380175			



Compensation Section with Transfer Guides



Туре	CatNo.		
KK73-TS	7380275		

The transfer guides can absorb the expansion and contraction of the conductor rail length caused by temperature changes more effectively, therefore, they can be used as a compensation section. The compensation section includes two transfer guides and two 50cm conductor rails.

Conditions for using transfer guides

a. The conductor rail system length exceeds 150m.

- b. There is large temperature difference or conductor rail will cross indoor and outdoor areas.
- c. When the hot compensation section cannot meet the requirements.
- d. When the distance between two arcs exceeds 30m.

Precautions for using transfer guides

- a. The running of the current collector requires a spring synchronizer to drive.
- b. Two separate collectors are required, and the distance between the two collectors should be at least 500mm

c. The transfer guides should be installed between two fixpoint hangers or anchor Hangers. Other .Conductor parts can use sliding hangers.

Conductor Dead Section



Туре	CatNo.			
KK73-JXD	7380375			

The conductor dead section is 3-5 mm isolating piece, used with bend joints.

If you need this part, please tell us which conductor should be disconnected. Then it will be directly assembled by us in the factory.

transfer guides can absorb the expansion and contraction of the conductor rail length caused

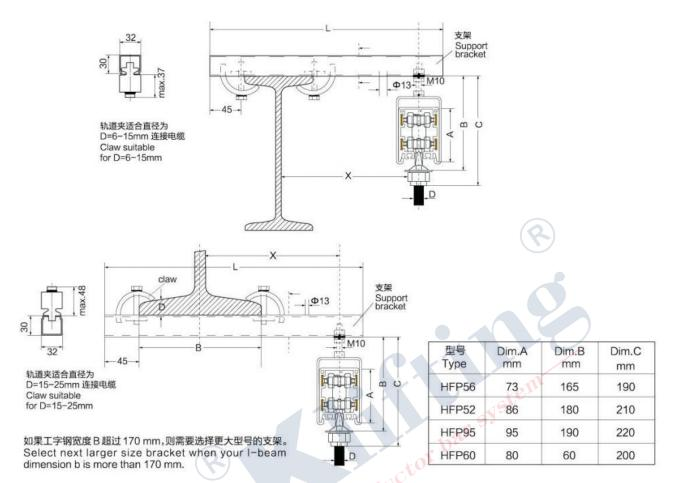
Anti-Condensation Section \geq

The anti-condensation section will be used where conductor rails are passing from indoor to outdoor, to prevent condensation of the outside mounted conductor rail. The warm air from indoors can escape through the anti condensation section.

The anti-condensation section will not interrupt the power supply on the conductor rail. There is special bolted joints at both ends on this section.

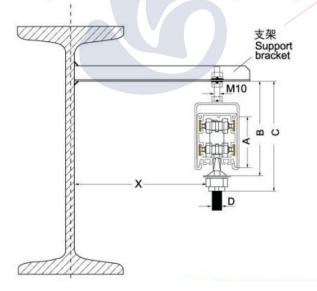


Installation Diagram

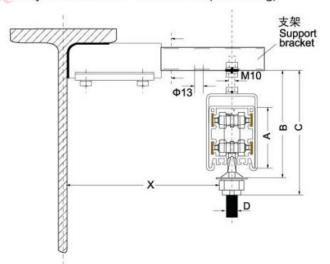


角钢支架焊接式安装

Ready installed on Angle steel bracket (for welding)



C型钢支架焊接式安装 Ready installed on C-Track bracket (for welding)





Calculation

Please offer these information if you need our products.

Company Name:	Contact
Project:	Address:
	Project:
Telephone:	Fax:
Date:	
1. Type of crane/machine to be electrified:	
2. Voltage:Volts ~/=:	
3. Length of conductor system:	
4. Number of conductors required:	\bigcirc
power lines:control lines:	_neutral (ground):
5. Indoor:Outdoor:	
6. Special site conditions (humidity, dust, chemic	al influence etc.):
7. Temperature conditions:°C	
8. Type of conductors preferably wanted:	
9. Number and position of feeder points:	Ma
10. Mounting position envisaged:	sett
(prints and sketches should be submitted whe	never obtainable) 🚽 🐬
11. Number of cranes / machines fed from the o	ne system:
12. Ampere load of each crane / machine:	
13. Other pertinent data:	due
	COR

For curved tracks, breaks in system etc. please submit prints and sketches.



	Crane 1						
Motor (please mark run simultaneously and at the	P/(KW)	Rated current			Starting current		
same time start the motor)		А	COS∲ ^ℕ	%ED	А	COSφ ^A	Start Method
Main Hoisting							
Aux. Hoisting							
Main Traverse							
Aux. Traverse							
Main Travel							
Aux. Travel						R	
Slewing							
Luffing and any other Service							
The type of motor: K:Squirrel-cage motors; S:Slip-ring motors; F:Inverter motor							

	Crane 2						
Motor (please mark run		Rated current			Starting current		
simultaneously and at the same time start the motor)	P/(KW)	А	COS∲ ^ℕ	%ED	AS	COS¢ [▲]	Start Method
Main Hoisting 🖉				-	r v-		
Aux. Hoisting				JCL			
Main Traverse			con				
Aux. Traverse							
Main Travel							
Aux. Travel							
Slewing							
Luffing and any other Service							
The type of motor: K:Squirrel-cage motors; S:Slip-ring motors; F:Inverter motor							



Contact

KLIFTING INDUSTRY CO., LTD.

- Address: Workshop No.169 Longxiang Road, Industrial Park, East QiYi Road, LianChi District, Baoding City, Hebei Province, China
- Phone: 0086-312-679-3605

Email: <u>Sales@klifting.com</u>

Website: www.klifting.com

For further information of KK Enclosed Conductor Bar system, please contact us in the above ways.

We commit ourselves to constant improvement of our design and processing of the products.

We keep the right of perfecting the instruction book and the product design to achieve the goal.

It's important to select the suit Safe Conductor Bar for each application. Otherwise it will cause serious consequences , such as property damage or personal injury.